

KENYA COVID-19 VACCINATION PROGRAM- Daily Situation Report:

Date: Saturday 14th May, 2022

Background

- Kenya started vaccination of its adult population against the Covid-19 pandemic in March 2021 and vaccination of
 its teenage population with Pfizer in November, 2021. By the end of 2021 Kenya had administered 10.1 million
 doses of 5 types of Covid-19 vaccines. During this period 4.2 million people were fully vaccinated while 5.9 million
 were partially vaccinated.
- At the beginning of 2022 following global reports of waning immunity from covid-19 vaccinations, Kenya started the
 administration of 3rd doses as booster shots and aims to administer 4.2 million booster shots by June 2022 to all
 eligible adults.
- Kenya plans to fully vaccinate 19 million adults (70% of the adult population) by end of June 2022 and the entire adult population of 27 million people by the end of the year. During the same period, it will also aim to fully vaccinate 2.9 million teenagers aged 15-17 years (50% of the population) and the entire teenage population of 5.8 million by end of December 2022.
- Kenya has therefore laid out plans to administer at least 20 million vaccine doses between January and June 2022 so as to achieve the mid-year targets and has set specific targets for each of its 47 county governments with an objective of ensuring the administration of vaccine doses according to their population proportions.

Table 1: Covid-19 Vaccination status

Table 1: Covid 15 Vaccination states						
Current Status	Total doses Administered					
Total doses administered	18,003,254					
Doses administered adult population (18 years and above)	16,352,785					
Fully vaccinated adult population (18 years and above)	8,352,228					
Partially vaccinated adult population (18 years and above)	2,527,071					
Booster Doses	312,247					
Doses administered teenage population (15yrs to below 18yrs)	1,305,805					
Partially vaccinated teenage population (15 to below 18yrs)	823,992					
Fully vaccinated teenage population (15 to below 18yrs)	241,875					
Partially vaccinated below 15 years	27,222					
Fully vaccinated below 15 years	5,195					
Proportion of adults fully vaccinated (18 years and above)	30.7%					

Table 2: Summary of Vaccinations in the last 24 hours

Category	Status
Total Number of Vaccines administered in last 24 hours	8,352
Total number of people fully vaccinated in last 24 hours	4,024
Total number of teenagers fully vaccinated in last 24 hours	1,116
Total number of booster doses administered in last 24 hours	1,214

Table 3: Vaccination status by Age group

Age	Number administered Dose 1	Number administered Dose 2	Number Partially vaccinated	Number administered Johnson & Johnson
70+ years	441,272	336,831	104,441	118,115
60-69 years	680,385	542,490	137,895	194,427
50-59 years	1,034,127	828,788	205,339	299,223
40-49 years	1,487,250	1,139,855	347,395	521,719
30-39 years	1,871,564	1,328,624	542,940	743,971
18-29 years	2,485,959	1,296,898	1,189,061	1,001,287
Total Above 18 years	8,000,557	5,473,486	2,527,071	2,878,742
15- to below 18 years	1,063,930	239,938	823,992	1,937
Below 15 years	27,222	5,034	22,188	161

Table 3 above shows the number of persons received Dose 1, dose 2 and J&J vaccine and those not received dose 2 vaccine (Partially Vaccinated)

Table 4: Adults fully vaccination status by county coverage summary

No.	County	Number of adults fully vaccinated	_	vaccinated	No.	County	Number of adults fully vaccinated		% of fully vaccinated adults
1	Nyeri	269,155	510,028	52.8%	25	Kericho	143,591	508,980	28.2%
2	Nairobi	1,479,387	3,052,494	48.5%	26	Kajiado	186,145	663,201	28.1%
3	Kakamega	385,501	982,838	39.2%	27	Makueni	161,051	584,379	27.6%
4	Nakuru	481,844	1,273,265	37.8%	28	Meru	253,010	949,186	26.7%
5	Laikipia	114,999	306,448	37.5%	29	Homa Bay	160,334	608,326	26.4%
6	Kirinyaga	155,183	413,708	37.5%	30	Nandi	124,786	492,652	25.3%
7	Taita Taveta	79,817	213,335	37.4%	31	Elgeyo Marakwet	59,972	243,690	24.6%
8	Kisumu	233,595	656,147	35.6%	32	Baringo	73,909	338,937	21.8%
9	Kiambu	575,618	1,623,545	35.5%	33	Lamu	16,834	83,433	20.2%
10	Vihiga	112,832	329,317	34.3%	34	Samburu	25,123	145,608	17.3%
11	Siaya	183,429	536,031	34.2%	35	Kitui	105,423	624,506	16.9%
12	Machakos	303,853	905,172	33.6%	36	Turkana	78,551	468,878	16.8%
13	Uasin Gishu	223,666	693,570	32.2%	37	Kwale	72,912	451,261	16.2%
14	Muranga	211,243	675,364	31.3%	38	Bomet	75,216	465,963	16.1%
15	Trans Nzoia	161,717	518,077	31.2%	39	Narok	82,932	548,229	15.1%
16	Embu	122,210	395,980	30.9%	40	Kilifi	117,708	784,567	15.0%
17	Tharaka Nithi	75,905	246,699	30.8%	41	West Pokot	41,065	283,727	14.5%
18	Mombasa	246,210	804,202	30.6%	42	Isiolo	17,278	133,358	13.0%
19	Bungoma	257,520	843,735	30.5%	43	Garissa	51,409	399,358	12.9%
20	Nyamira	104,163	341,397	30.5%	44	Wajir	37,057	337,296	11.0%
21	Nyandarua	114,259	376,776	30.3%	45	Tana River	16,072	151,051	10.6%
22	Migori	166,793	557,657	29.9%	46	Mandera	35,285	341,857	10.3%
23	Kisii	203,689	697,445	29.2%	47	Marsabit	21,309	219,170	9.7%
24	Busia	132,668	465,190	28.5%	Tota	al	8,352,228	27,246,033	30.7%

Figure 1.0 Fully Vaccinated above 18 yrs

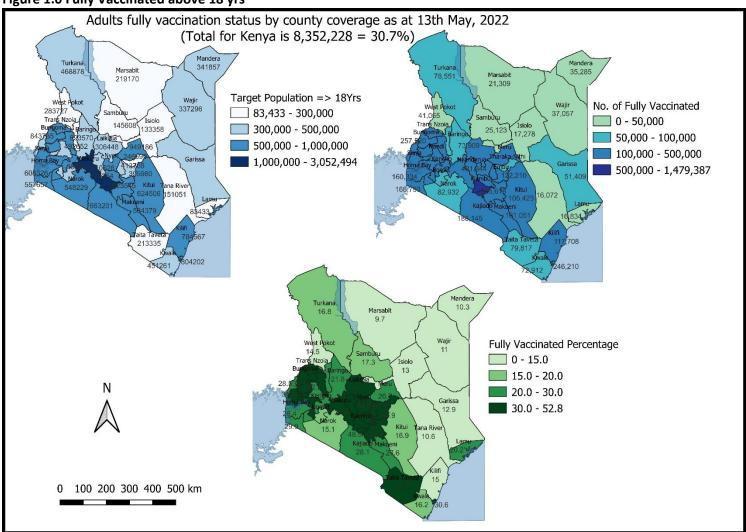


Figure 1.1 Spot map county performance

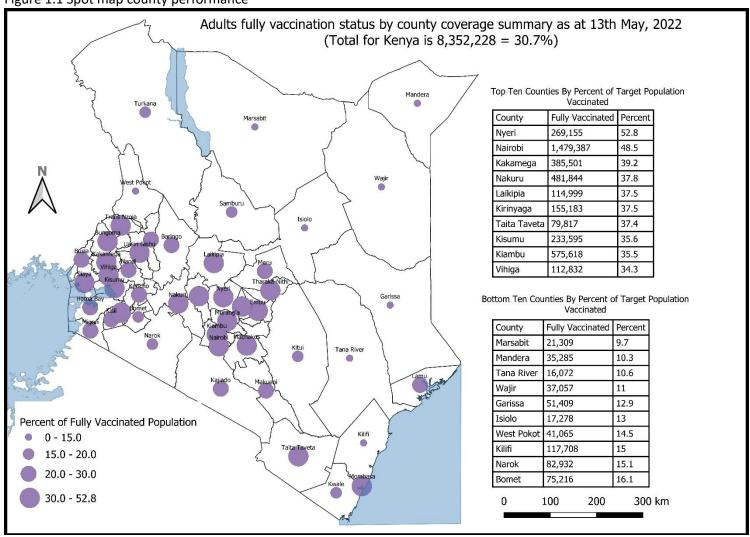


Figure 1.2 Fully Vaccinated above 18 yrs

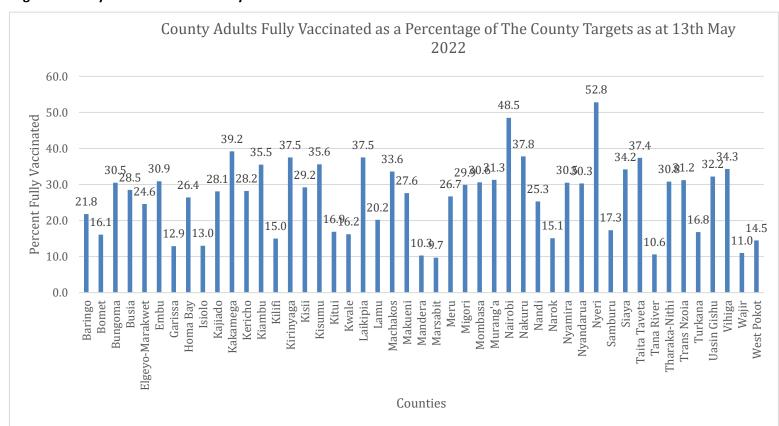
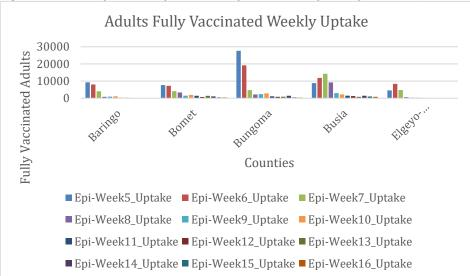
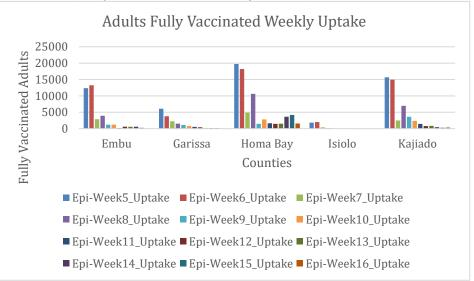
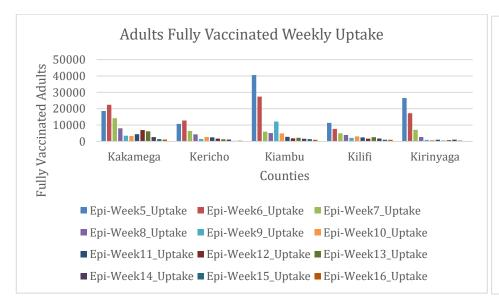
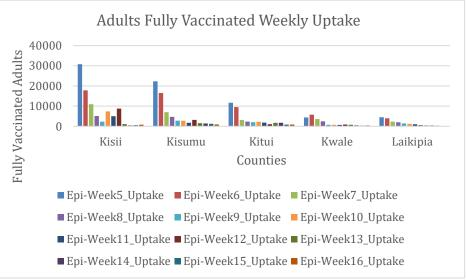


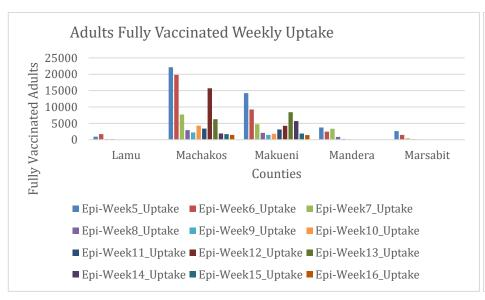
Figure 1.3: County Trends of Adults Fully Vaccinated from Epi-Week5 (31st Jan-6th Feb, 2022) to Epi-Week16 (18th – 24th April, 2022)

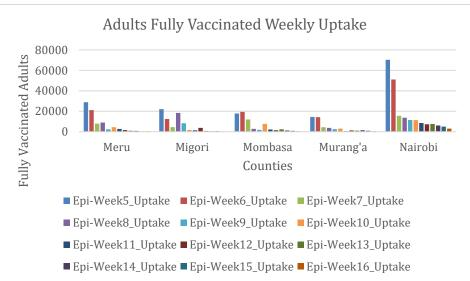


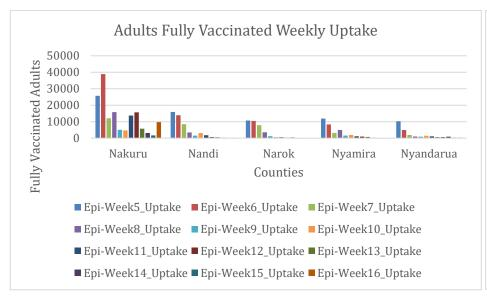


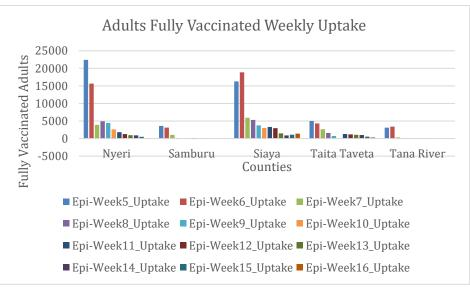


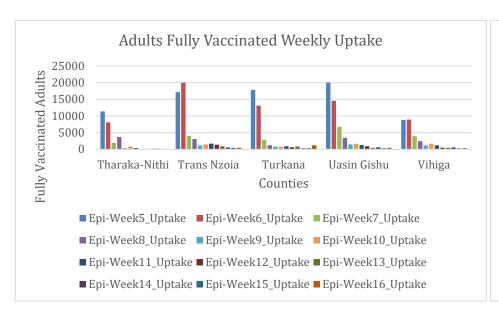


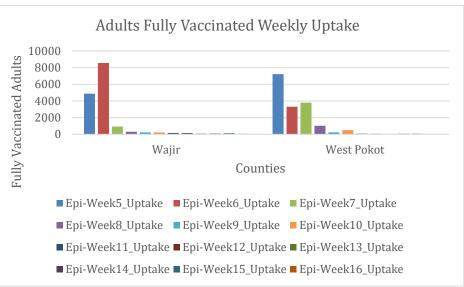












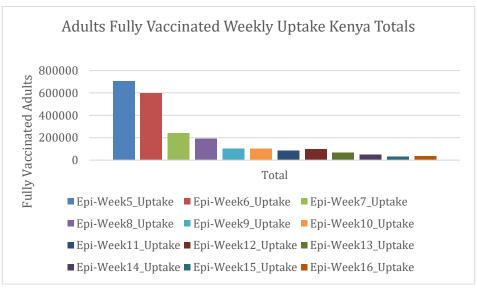
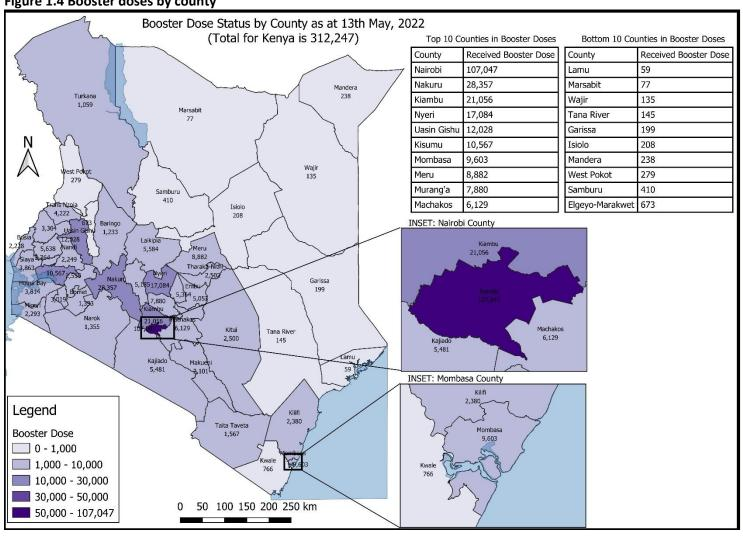


Table 5: Booster dose Status by county

No.	County	Received Booster dose	No.	County	Received Booster dose
1	Nairobi	107.047	25	Kilifi	2,380
		107,047			•
2	Nakuru	28,357	26	Vihiga	2,364
3	Kiambu	21,056	27	Migori	2,293
4	Nyeri	17,084	28	Nandi	2,249
5	Uasin Gishu	12,028	29	Busia	2,228
6	Kisumu	10,567	30	Nyamira	2,119
7	Mombasa	9,603	31	Makueni	2,101
8	Meru	8,882	32	Taita Taveta	1,567
9	Muranga	7,880	33	Bomet	1,393
10	Machakos	6,129	34	Narok	1,355
11	Kakamega	5,638	35	Baringo	1,233
12	Laikipia	5,584	36	Turkana	1,059
13	Kajiado	5,481	37	Kwale	766
14	Kirinyaga	5,364	38	Elgeyo Marakwet	673
15	Nyandarua	5,185	39	Samburu	410
16	Embu	5,053	40	West Pokot	279
17	Trans Nzoia	4,222	41	Mandera	238
18	Siaya	3,863	42	Isiolo	208
19	Homa Bay	3,814	43	Garissa	199
20	Bungoma	3,304	44	Tana River	145
21	Kisii	3,019	45	Wajir	135
22	Kericho	2,555	46	Marsabit	77
23	Tharaka Nithi	2,502	47	Lamu	59
24	Kitui	2,500		Total	312,247

Figure 1.4 Booster doses by county





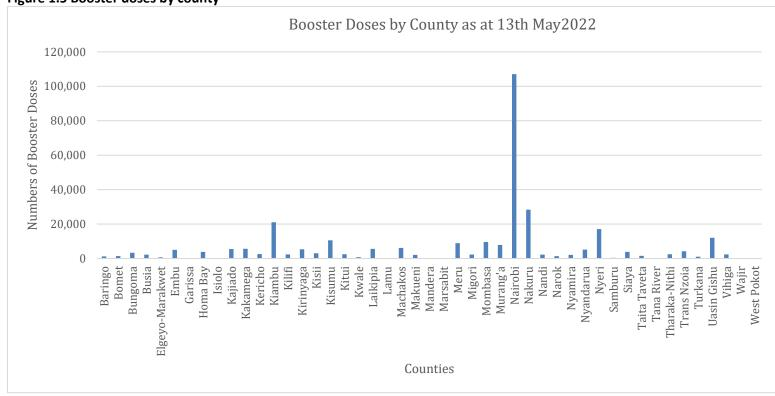
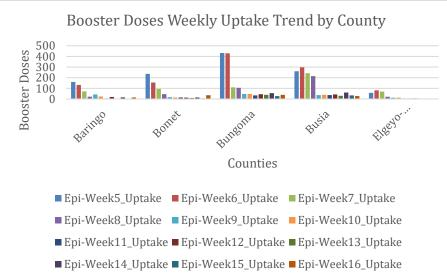
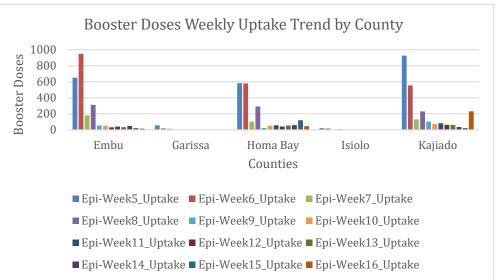
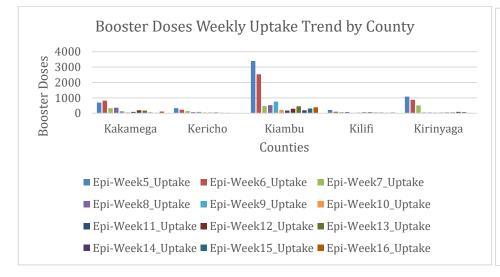
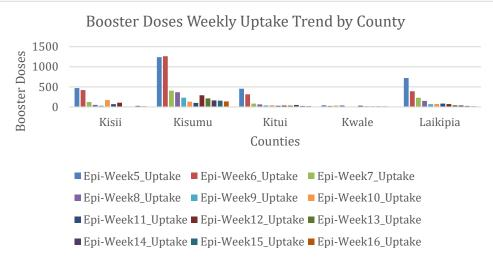


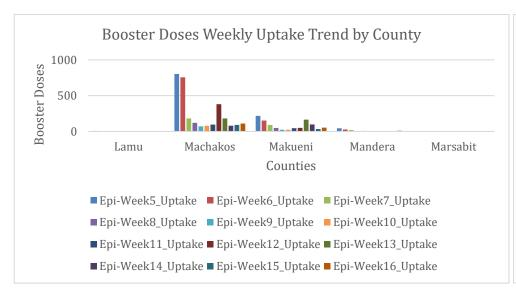
Figure 1.6: County Trends of Booster Doses Uptake from Epi-Week5 (31st Jan-6th Feb, 2022) to Epi-Week16 (18th – 24th April, 2022)

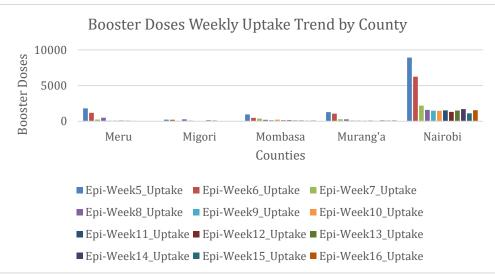


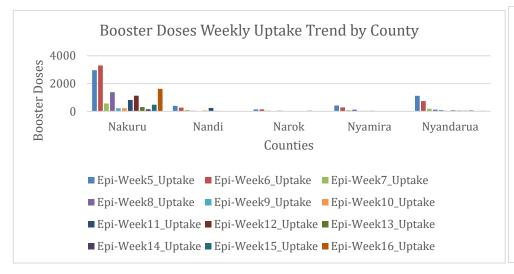


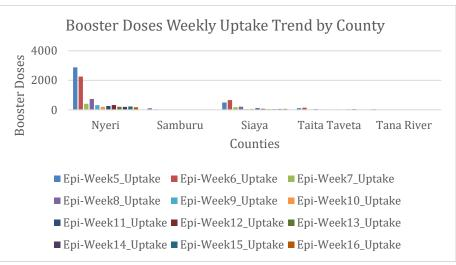


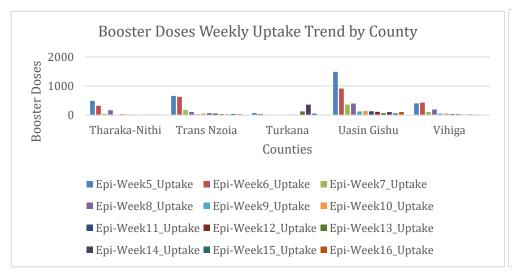


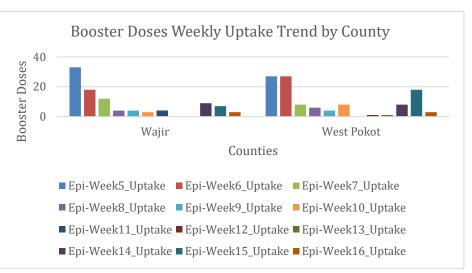












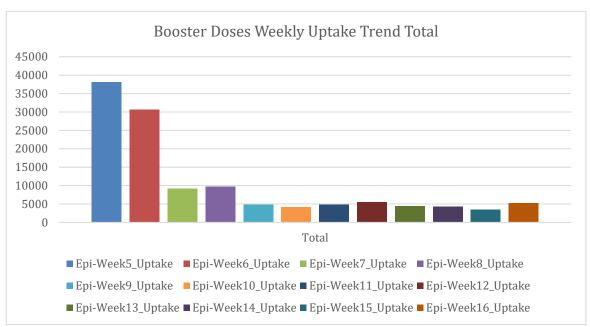


Table 6: 15- Below 18 yrs fully vaccinated by county

No.	County	Population 15yrs below 18years	15 yrs to below 18yrs fully Vaccinated	% fully vaccinated	No.	County	15-below	15 yrs to below 18yrs fully Vaccinated	% fully vaccinated
1	Nakuru	198,563	36,316	18.3%	25	Bomet	93,715	3,516	3.8%
2	Nyeri	62,472	9,241	14.8%	26	Kajiado	85,493	3,055	3.6%
3	Trans Nzoia	108,376	13,278	12.3%	27	Meru	134,139	4,724	3.5%
4	Siaya	102,394	11,987	11.7%	28	Homa Bay	119,829	4,012	3.3%
5	Taita Taveta	29,841	3,292	11.0%	29	Uasin Gishu	111,635	3,204	2.9%
6	Kiambu	174,471	15,913	9.1%	30	Kisii	130,592	3,618	2.8%
7	Nyandarua	65,598	5,713	8.7%	31	Kilifi	149,486	3,260	2.2%
8	Makueni	105,234	8,547	8.1%	32	Baringo	71,189	1,367	1.9%
9	Vihiga	64,952	5,247	8.1%	33	Kitui	132,856	2,104	1.6%
10	Kakamega	209,582	16,134	7.7%	34	Nandi	92,781	839	0.9%
11	Migori	117,718	8,481	7.2%	35	Turkana	109,953	890	0.8%
12	Bungoma	189,449	13,559	7.2%	36	Samburu	30,895	145	0.5%
13	Laikipia	44,155	3,153	7.1%	37	Narok	109,717	429	0.4%
14	Kirinyaga	49,601	3,099	6.2%	38	Kwale	85,117	274	0.3%
15	Machakos	125,275	7,656	6.1%	39	Tana River	29,673	60	0.2%
16	Nairobi	295,705	17,981	6.1%	40	West Pokot	61,709	119	0.2%
17	Nyamira	61,880	3,486	5.6%	41	Garissa	14,702	16	0.1%
18	Busia	102,342	5,494	5.4%	42	Elgeyo Marakwet	97,059	104	0.1%
19	Muranga	91,317	4,866	5.3%	43	Wajir	102,078	98	0.1%
20	Mombasa	82,120	4,123	5.0%	44	Lamu	13,140	2	0.0%
21	Kisumu	115,661	5,138	4.4%	45	Mandera	103,264	14	0.0%
22	Kericho	91,594	3,753	4.1%	46	Isiolo	28,542	1	0.0%
23	Embu	54,110	2,144	4.0%	47	Marsabit	53,415	0	0.0%
24	Tharaka Nithi	36,828	1,423	3.9%		Total	4,540,220	241,875	5.3%

Figure 1.7: 15- Below 18 yrs fully vaccinated

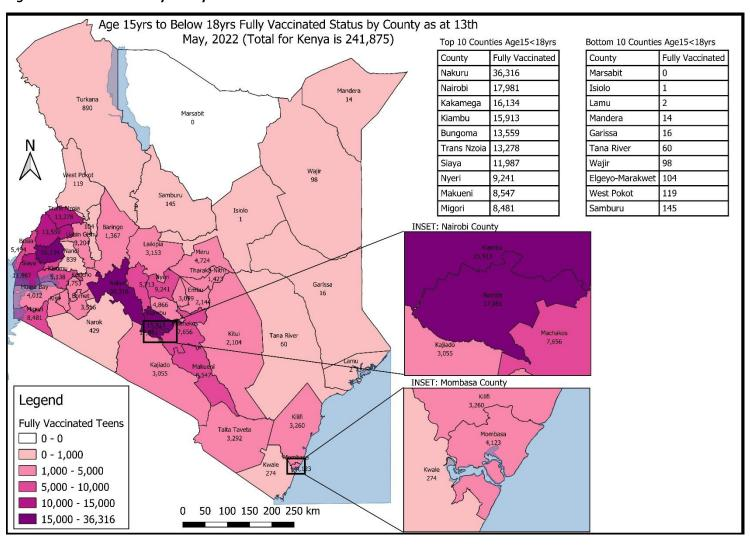


Figure 1.8: 15- Below 18 yrs fully vaccinated

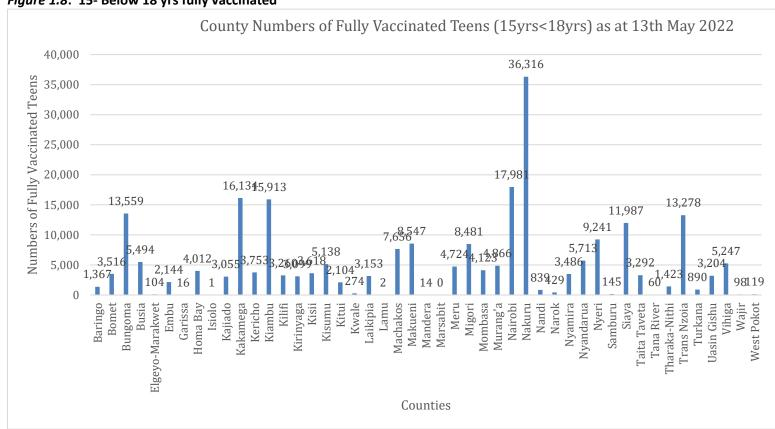


Figure 1.9: 15- Below 18 yrs Percent Fully Vaccinated

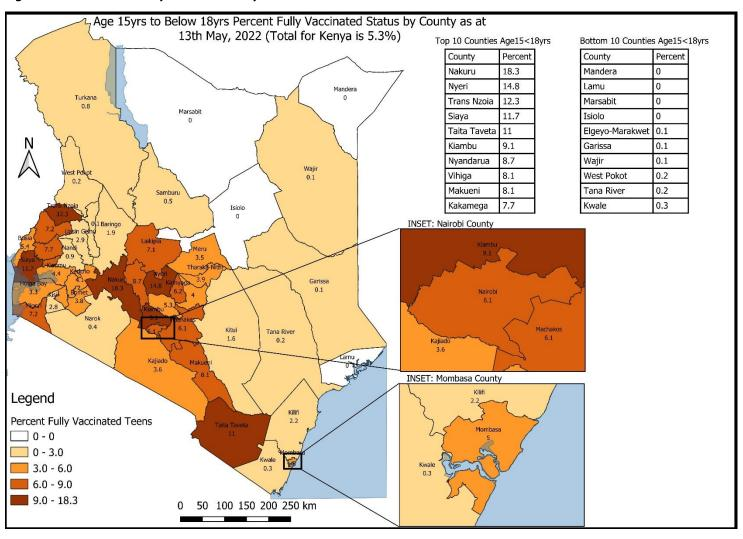


Figure 2.0: 15- Below 18 yrs Percent Fully Vaccinated

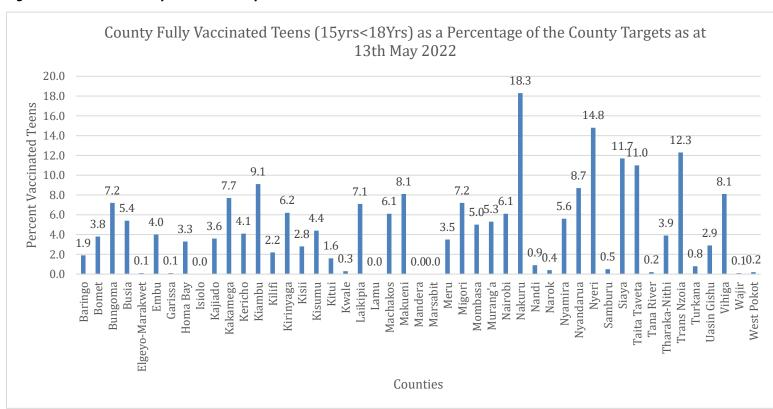
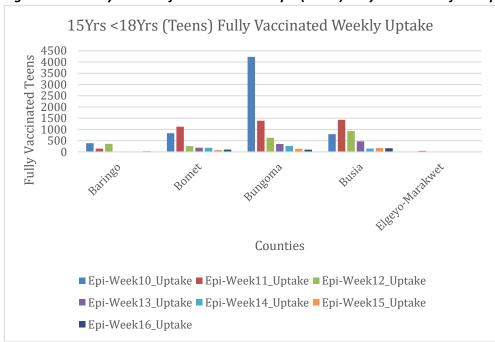
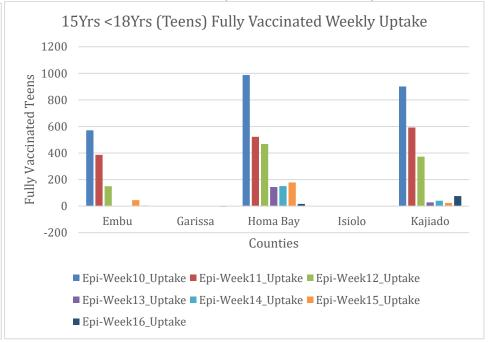
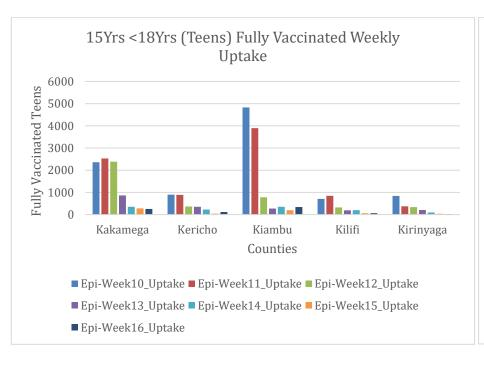
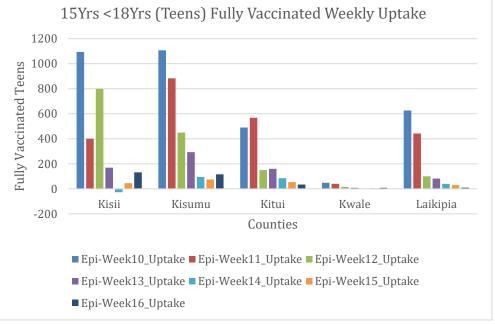


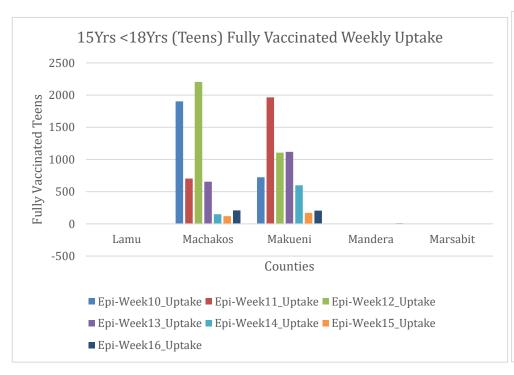
Figure 2.1: County Trends of 15Yrs - Below 18yrs (Teens) Fully Vaccinated from Epi-Week10 (7th- 13th March, 2022) to Epi-Week16 (18th – 24th April, 2022)

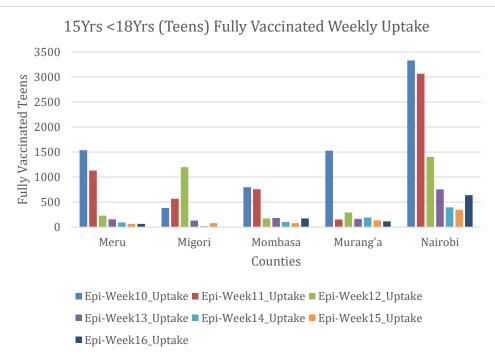


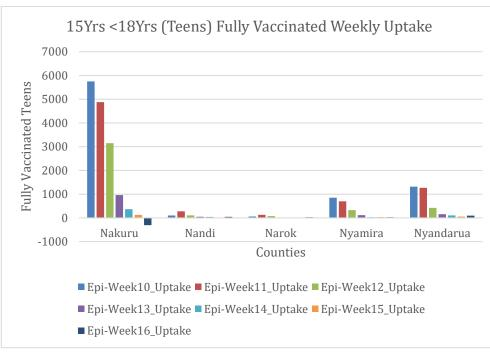


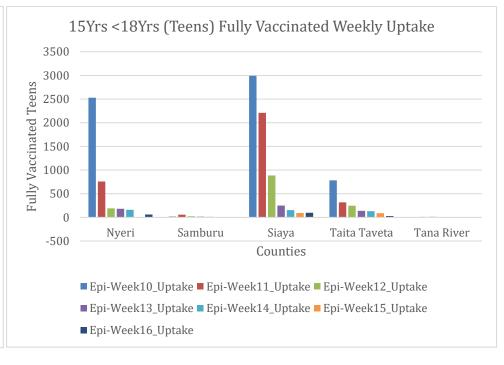


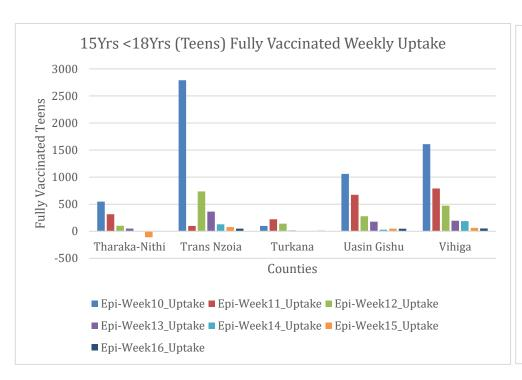


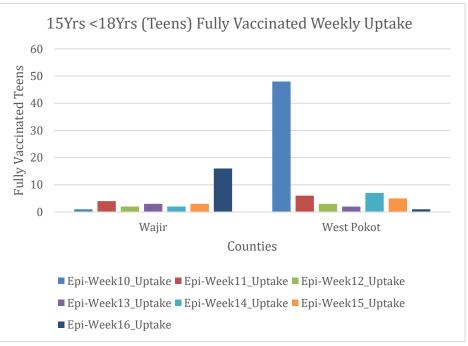












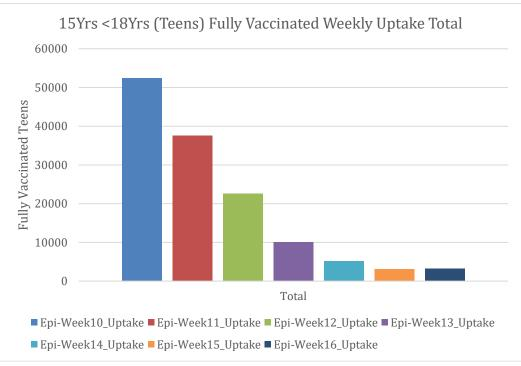


Table: 7 COVID-19 Weekly Trends Doses Administered

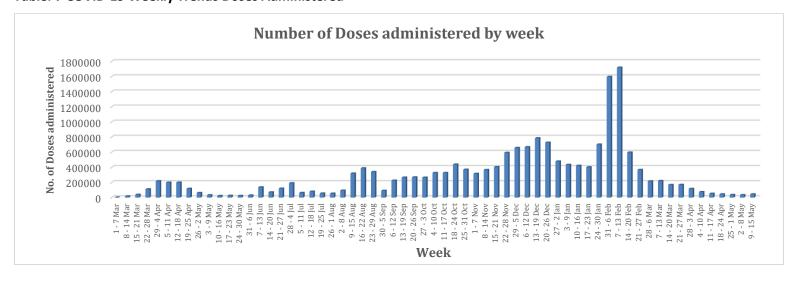


Table 8: Summary of Vaccines supply situation

Table of Cammany of Tacomorouppity of Camanana					
TYPE OF VACCINE	Total Received				
ASTRAZENECA VACCINE	10,354,740				
PFIZER VACCINE	7,652,970				
J&J VACCINE	7,273,350				
MODERNA VACCINE	2,325,260				
SINOPHARM VACCINE	200,000				
Total	27,806,320				

Table 8 shows the number of doses received in the country since the start of the COVID 19 vaccination exercise.

Table 9: Summary of Vaccine stock levels at CENTRAL STORE KITENGELA CVS)

SUMMARY OF STOCK	NUMBER OF DOSES
MODERNA BAL	0
ASTRAZENECA BAL	290,000
PFIZER VACCINE	751,140
JOHNSON&JOHNSON	2,284,800
SINOPHARM VACCINE	170,000
TOTAL VACCINE	3,495,940

NB Table 9 above shows the balances of doses remaining at the **Kitengela Central store as at 13th May, 2022**

Definitions:

- 1. Total adult population- 18 years and older 27 million
- 2. Teenage population- 15-17 years old- 5.8 million
- 3. Fully vaccinated- Two doses of AstraZeneca, Pfizer, Moderna or Sinopharm or One dose of Johnson and Johnson.
- 4. Booster dose- It is either a 3rd dose for those vaccinated with AstraZeneca, Pfizer, Moderna or Sinopharm or a 2nd dose for those vaccinated with Johnson and Johnson.
- 5. Total doses administered- total number of vaccines administered (including booster doses)
- 6. Doses Administered adult population (18 years and above)- those who are partially vaccinated (one dose of AstraZeneca, Pfizer, Moderna or Sinopharm) plus the fully vaccinated (Two doses of AstraZeneca, Pfizer, Moderna or Sinopharm or one dose of Johnson and Johnson)